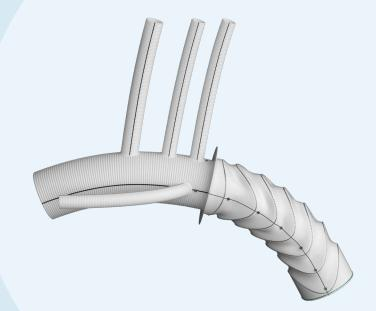




thoraflex[™] hybrid

Conforming Arch Surgery to the Gold Standard

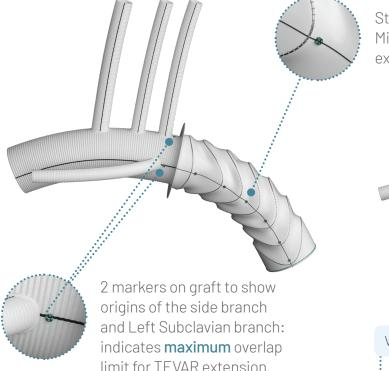




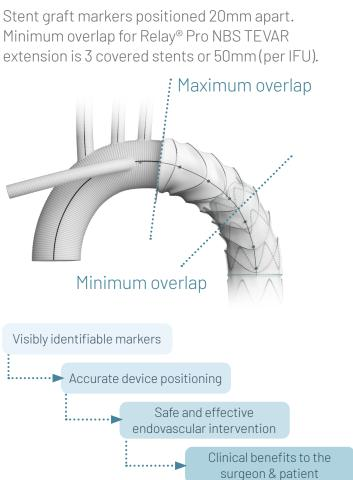




Tantalum radiopaque markers: accuracy for endovascular reintervention




••The radiopaque markers in the stented portion of the Thoraflex prosthesis further **simplify endovascular completion** when necessary. •• 1



True Guidance: Ensuring Accurate Placement

Guidewire positioning: targeting the true lumen of the dissected thoracic aorta

- ► Thoraflex[™] Hybrid delivery system tip offers the choice of 2x guidewire access ports.
- Facilitates direct tracking within the distal thoracic aorta using a guidewire.



⁶⁶The entire aorta must be carefully investigated before the operation; especially in cases of acute or chronic dissection, it is mandatory to know the origin of the visceral arteries (true or false lumen) and the presence and the localization of the distal re-entry sites. ^{99 2}



CT scan image showing chronic aortic arch aneurysm and type B acute dissection treated with Thoraflex™ Hybrid. (A/B =Preoperative, C/D =Postoperative results).²

SA (





Discover solutions for every segment of the aorta terumoaortic.com







View IFU at eifu.terumoaortic.com for more information on use, indications, contraindications and warnings/precautions.

Product availability subject to local regulatory approval. For distributor information, visit terumoaortic.com/contact

Wascutek Ltd Newmains Avenue, Inchinnan, Renfrewshire, PA4 9RR, United Kingdom